CAMEO Shooting and Education Complex



September 22-24



Welcome Shooters

To the 2022 IDPA National Championship presented by Beretta. Let our sponsors know that you appreciate their generous support!

A Message From The Match Director

I am honored to welcome all of you to the 2022 IDPA National Championship presented by Beretta. This year we will be back at the world-class Cameo Shooting and Education Complex in Grand Junction, Colorado.

Our match sponsors, including our title sponsor Beretta, have come out in force to support a great match for you all. Please set aside some time to visit their booths and bays to show appreciation for their support in our sport.

Like last year, we are still experiencing ammo shortages, but thankfully Cameo has made ammo available for purchase. This ammo is no different than if purchased from any other vendor and it is up to the shooter to make power factor. We do realize that you are purchasing ammo new to you, and we will have chrono available for testing before your match starts. We welcome any shooter concerned about passing any part of equipment check to swing by the Equipment Check in bay 19 before their squad time to verify legality of their equipment.

This year's match will include all 8 divisions in one match under the new rulebook. Obvious major changes are SSP getting to shoot a few extra rounds before reloading. And that major change everyone has asked for as long as I have been shooting IDPA, dropping empty magazines without penalty. This rule in particular is going to allow greater freedom in stage plans. And for those stage plans, we will have 14 full stages in addition to a small warm up to begin the match. We will also run the warm up again at the end of the match so shooters can compare their cold and warm times to the same drill.

With the number of shooters we have to run through with each Nationals match, we have to keep certain aspects on schedule. If a call is questioned, the CSO will immediately contact an MD to address the call. Excluding a challenge to steel, the stage will be reset and the next shooter will shoot. The call in question will be dealt with offline to avoid delaying the match or affecting shooter flow. In the event of a challenge, the run will be scored and entered into the tablet as called by the CSO and then reviewed by the MD. Corrections will only be done by an MD. Though we will push the squad to reset quickly and be ready to shoot, the SOs will give you ample time to prepare yourself for each stage. You will also be given the opportunity to follow the score keeper to see each target as it is scored.

Also, please remember that unless you are the on-deck shooter or have just completed shooting the stage, you are expected to help with stage reset including pasting of targets.

Lastly, I hope you have fun and enjoy your match. When posting videos or photos, it would be awesome if you could tag them with the hashtag of #IDPANats22. I look forward to seeing everyone in Colorado on the range.

Seth Hayden, Match Director 2022 IDPA National Championship Presented by Beretta

A Message From Joyce

Welcome to the 2022 IDPA National Championship Presented by Beretta! We are so happy to have you here with us for what promises to be a great match. As we have watched prices for gas, food, and travel climb to an unprecedented high, we realize that there are many competing priorities for your disposable income, and we are grateful that you chose to join us here at Cameo.

This match has been borne of much hard work, especially by Match Director Seth Hayden and his Assistant Match Directors, Frank Strong and Noel Gardner. Stage designs and meetings began for them in November of 2021 (they had a whole month off to recover from last year's event!) and I am excited for all of you to shoot the stages and have fun with them.

We are especially grateful to our event sponsor, Beretta, for their patronage and support of our sport and our National Championship.

Many thanks are also deserved by the Cameo Shooting and Education Complex for their work with us and the staff and volunteer resources Walt Proulx provides. And finally, please show some love to our sponsors. Like you, they have a choice to make regarding how they spend their sponsorship dollars, and we are thankful that they spend them with us.

At Headquarters, we make every effort to stay abreast of any political situation that can affect where we hold our match; however, if plans are already in full swing, we cannot always move the match on short notice. Contracts for hotels, banquet venue, caterers, etc. are signed nearly 12-18 months in advance; stages are designed based on bay size and prop availability of the host range. In order to maintain the quality of our event for our members, we made the decision to remain at Cameo this year.

In the 3rd quarter issue of the IDPA Tactical Journal, I asked long-time friend and Founder, John Sayle, to provide some insights on things we need to consider while voting in the mid-terms this fall. With those elections just around the corner, remember to get out and VOTE for the candidates who support your Second Amendment rights. Do your homework and find out who these candidates are, and work diligently through your vote and your advocacy to elect them. All around us we are seeing our rights as gun owners shrink. Let's not let that happen on our watch.

Next year, we will see you at the CMP Talladega Marksmanship Park in Alabama, Thursday – Saturday, Sept. 28 – 30, 2023. MD Frank Strong and his crew, AMDs Noel Gardner and Brent Sizemore will be entertaining you with clever stages and challenges.

Stay safe, shoot straight, and thanks for joining us.

Joyah. With

SCHEDULE OF EVENTS

Thursday, Sep	tember 22
7:30 AM	Shooter meeting at the range for squads 301-316
8:00 AM	Squads 301-316 start shooting
12:30 PM	Lunch at the range for squads 301-316
1:00 PM	Squads 301-316 resume shooting
Friday, Septem	nber 23
7:30 AM	Shooter meeting at the range for squads 401-416
8:00 AM	Squads 401-416 start shooting
12:30 PM	Lunch at the range for squads 401-416
12:30 PM	Squads 501-516 report to bays
1:00 PM	Squads 501-516 start shooting
Saturday, Sept	ember 24
7:30 AM	Shooter meeting for squads 501-516
8:00 AM	Squad 501-516 start shooting
12:00 PM	Lunch at the range for squads 501-516
12:30 PM	Squads 401-416 report to bays
1:00 PM	Squads 401-416 start shooting
6:00 PM	Pre-banquet cocktails at University Center Ball- room
7-10:00 PM	Awards dinner - Dinner at 7PM with awards to follow Sponsored by: Vega Force



OUR GENEROUS SPONSORS

Title Sponsor	Beretta
Banquet Sponsor	Vega Force
	ProMag/Archangel
SO/Staff Apparel	Techwear
	Mission Specific Ventures
	GA Brass
Staff Gift	Purple Heart Homes
	Hardcore Hammers
Expo Shooting Boy	Beretta
Expo Shooting Bay	Wilson Combat
	Comp-Tac
Targets And Pasters	Wilson Combat
	CHL
	Canik
	Taurus
	Dark Star Gear
	GLOCK
Stage	Langdon Tactical Technology
	Nighthawk
	Berry's Bullets
	Springfield Armory
	Primary Arms
Hearing Protection Sales	Decot HY-WYD
Official Timer	AMG
Ice Sponsor	Palisade Dino Mart
PortaPotty Sponsor	Go Fast Don't Suck
Water Bottle Sponsor	Score-Shot

OUR GENEROUS SPONSORS

Equipment Table Spansors	Precision Holsters
Equipment Table Sponsors	Spyderco
Safe Table Sponsor	Walker's
People Mover Sponsor	Firearms Legal Protection
	Day 1 - Colt
Lunch Sponsors	Day 2 - Colt
	Day 3 - The Mitchell Law Firm
	Blue Bullets
Table Sponsors	Hunters HD Gold
	Trijicon
Stats Shack Sponsor	GHOST USA
Pavillion Sponsor	Dillion Precision
Contributing Changer	Stan Chen Custom
Contributing Sponsor	Starline Brass
	Epic Hunting Safari



AWARDS TO BE PRESENTED

Awards will be presented in each class of each division based as outlined in the rulebook, as well as:

High Industry	High Staff
High Press	High Junior
High Lady	High Military
High Law Enforcement	High International
High Senior (50 - 64)	Most Accurate Shooter
High Distinguished Senior (65 and up)	
High Distinguished	d Senior (65 and u

*All category awards will be given in both iron sight divisions and optics divisions.

SHOOTING SCHEDULE

Your squad number indicates what day you are shooting.

Squad numbers	Shooting days/times
<u>3</u> 01- <u>3</u> 16	All day Thursday
<u>4</u> 01- <u>4</u> 16	Friday morning and Saturday afternoon
<u>5</u> 01- <u>5</u> 16	Friday afternoon and Saturday morning

*The second and third digit of your squad number will indicate what bay you start on in the match. An example is Squad 301 and 302 will start on Bay 9, Squad 315 and Squad 316 will start on Bay 14. Odd numbered squads will start on the left side of the bay and even numbered squads will start on the right side of the bay.

Squads *01-*02 start on Bay 9 Squads *05-*06 start on Bay 11 Squads *09-*10 start on Bay 13 Squads *13-*14 start on Bay 16

Squads *03-*04 start on Bay 10 Squads *07-*08 start on Bay 12 Squads *11-*12 start on Bay 17 Squads *15-*16 start on Bay 14

Put your squad number here _____. Put your 1st bay number here _____.

Your Shooter's Meeting will be at the range on your first day of shooting. After the Shooter's Meeting, proceed to your first bay.

Squad numbers	Shooter's Meeting time
301-316	7:30 AM
401-416	7:30 AM Friday
501-516	12:30 PM Friday

This event sponsored in part by a generous grant from the Great Grand Junction Sports Commission.



www.grandjunctionsports.org Facebook.com/ggjsc Instagram: @gjsportscommission Twitter:@gjcosports

MATCH SPONSORS CONTINUED



BERETTA www.beretta.com Facebook.com/berettausa Instagram: @beretta_usa Twitter:@beretta_usa



www.thebluebullets.com Facebook.com/The-Blue-Bullets



Facebook.com/missionspecificventures Instagram: @mission_specific_ventures



www.wilsoncombat.com Facebook.com/wilsoncombat Instagram: @wilsoncombat Twitter:@wilsoncombat







ARCHANGEL. www.promag.com Facebook.com/archangelriflestock Facebook.com/promag-industries



www.techwearusa.com Facebook.com/techwearusa Instagram: @techwearusa Twitter:@techwearusa



www.dillonprecision.com Facebook.com/dillonprecision Instagram: @dillonprecision Twitter: @precisiondillon





www.gabrass.com Facebook.com/georgiabrassllc Twitter:@gabrassllc



Instagram: @coltfirearms

STAGE LIST

#	Stage Name	Scoring	Rounds	Page
1	Ammo Sponsored by: Canik	Unlimited	18	11
2	Press Sponsored by: Canik	Unlimited	17	13
3	Carbide Dies Sponsored by: Canik	Unlimited	18	15
4	Primers Sponsored by: Springfield Armo	Unlimited ry	18	17
5	Cast Bullets Sponsored by: Nighthawk	Unlimited	18	19
6	Buckets of Brass Sponsored by: Berry's Bullets	Unlimited	18	21
7	Shined Brass Sponsored by: Taurus	Unlimited	16	23
8	Progressive Press Sponsored by: Dark Star Gear	Unlimited	18	25
9	Calibration Time Sponsored by: Dark Star Gear	Unlimited	18	27

STAGE LIST

#	Stage Name	Scoring	Rounds	Page
10	Standardized Rounds	Limited	15	29
	Sponsored by: Langdon Tactical	lechnology		
11	Chrono for Sale	Unlimited	16	31
	Sponsored by: Langdon Tactical	recnnology		
12	Time to Reload	Unlimited	18	33
	Sponsored by: GLOCK			
13	Processed Brass	Unlimited	15	35
	Sponsored by: GLOCK			
14	Stocked Up	Unlimited	18	37
	Sponsored by: Langdon Tactical	Technology		
15	Allocated Ammo	Unlimited	12	39
	Sponsored by: Primary Arms			
16	Special Ammo	Unlimited	12	41
	Sponsored by: Primary Arms			
		Total Rou	nd Count	265

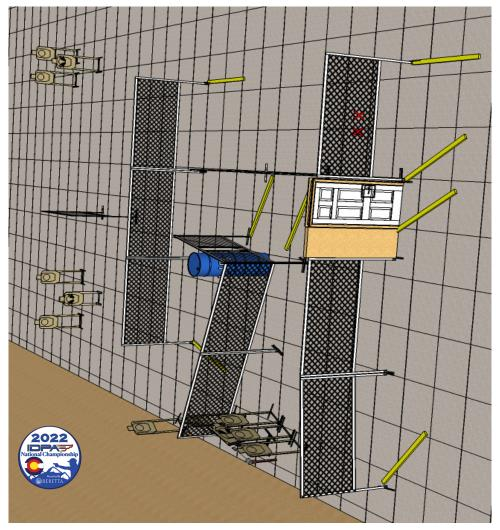


www.ghostholsterdirect.com Facebook.com/ghostholsterusa Instagram: @ghost_holster.usa



www.spyderco.com Facebook.com/spyderco Instagram: @spyderco_inc Twitter: @spydercoknives

BAY 9L



Ammo

Scoring	Unlimited
Round Count	18
Targets	9 threat, 3 non-threat
Scored Hits	Best 2 per T1-T9
Start - Stop	Audible - Last Shot
Rules	Current IDPA Rulebook
Muzzle Safe	180°
Concealment	Required
PPDS	Per CSO Instructions

Scenario: After two years of no ammo, you decide now is a good time to start reloading. It is rumored that the only store in town with powder is on the wrong side. But powder is powder. As you enter the store you see it is being robbed.

Stage Procedure: At the start signal, engage all threats in tactical priority.

Start Position: Standing at SP, hands touching Xs, firearm loaded to division capacity and holstered.

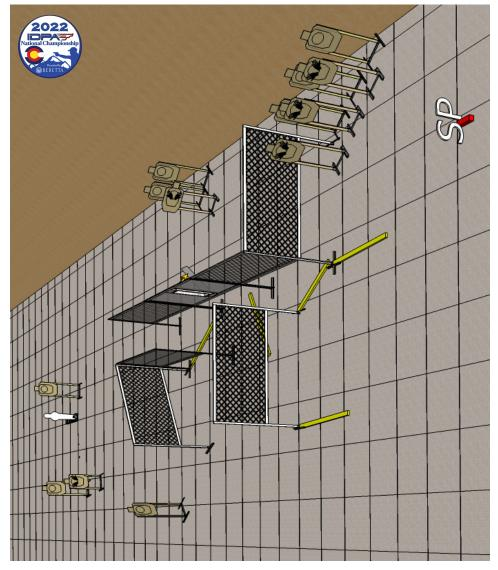
PCC: Stock touching belt, strong hand on X.



www.canikusa.com Facebook.com/canikusa Instagram: @canikusa Twitter: @centuryarms



BAY 9R



Press

Unlimited
17
8 threat, 1 steel, 5 non-threat
Best 2 per T1-T8, steel must fall to score
Audible - Last Shot
Current IDPA Rulebook
180°
Required
Per CSO Instructions

Scenario: Being frugal, you find a second-hand single stage press for sale and are attacked when you meet to make the purchase.

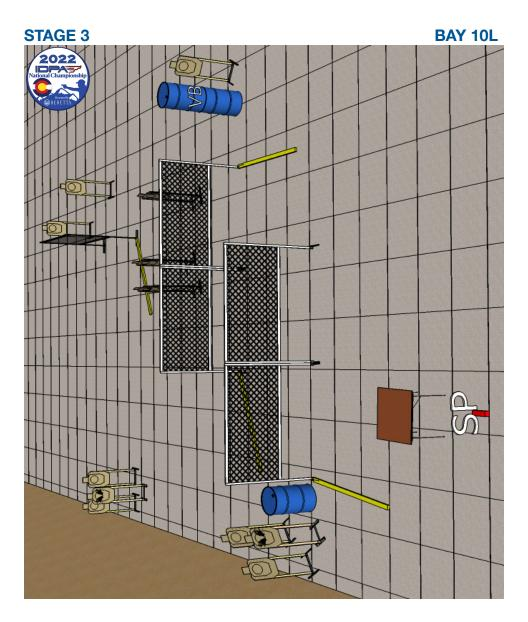
Stage Procedure: At the start signal, engage all threats in tactical priority.

Start Position: Standing at SP, one foot touching SP, firearm loaded to division capacity and holstered.

PCC: Stock touching belt.



www.canikusa.com Facebook.com/canikusa Instagram: @canikusa Twitter: @centuryarms



Carbide Dies

Scoring	Unlimited
Round Count	18
Targets	9 threat, 3 non-threat
Scored Hits	Best 2 per T1-T9
Start - Stop	Audible - Last Shot
Rules	Current IDPA Rulebook
Muzzle Safe	180°
Concealment	Required
PPDS	Per CSO instructions
Notes	Unloaded firearm is bolt, cylinder, or slide closed, hammer forward.

Scenario: You've found 9mm dies at the local gun show. As you are wrapping up your sale, a gang attacks.

Stage Procedure: At the start signal, engage all threats in tactical priority.

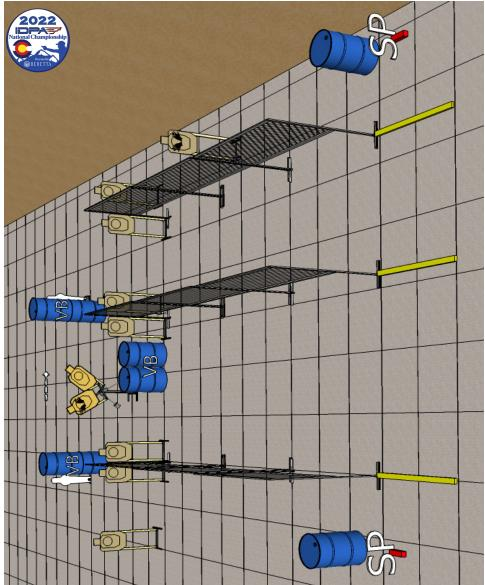
Start Position: Standing at SP, one foot touching SP, facing downrange, unloaded firearm on table. First mag in hand. Spare ammunition on belt. PCC: Same as above



www.canikusa.com Facebook.com/canikusa Instagram: @canikusa Twitter: @centuryarms



BAY 10R



Primers

Scoring	Unlimited
Round Count	18
Targets	8 threat, 2 steel, 2 non-threat
Scored Hits	Best 2 per T1-T8, steel must fall to score
Start - Stop	Audible - Last Shot
Bules	
nules	Current IDPA Rulebook
Muzzle Safe	Current IDPA Rulebook 180°
Muzzle Safe	180°

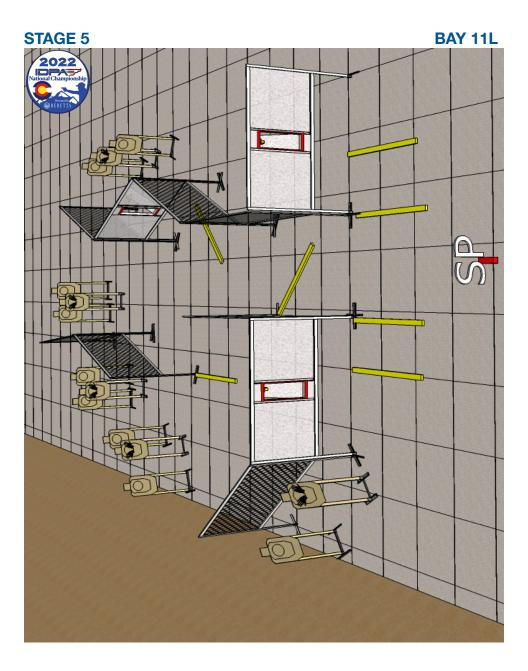
Scenario: The primer shortage continues and they are now being rationed. As you're waiting in line with your golden primer coupon, for 10 whole primers, you're attacked.

Stage Procedure: At the start signal, engage all threats in tactical priority.

Start Position: Standing at SP, one foot touching either SP. Firearm loaded to division capacity and holstered, holding golden ticket in both hands at eye level. **PCC:** on barrel facing down range

SPRINGFIELD ARMORY.

www.springfield-armory.com Facebook.com/springfieldarmoryusa Instagram: @springfieldarmoryinc Twitter: @springfield_inc



Cast Bullets

Scoring	Unlimited
Round Count	18
Targets	9 threat, 5 non-threat
Scored Hits	Best 2 on T1-T9
Start - Stop	Audible - Last Shot
Rules	Current IDPA Rulebook
Muzzle Safe	180°
Concealment	Required
PPDS	Per CSO instructions

Scenario: Finding a local bullet caster, you head two towns over to pick some up. As you approach the building you see you have the wrong house and walk into a drug deal gone bad. Defend yourself.

Stage Procedure: At the start signal, engage all threats in tactical priority.

Start Position: Standing at SP, one foot touching SP, firearm loaded to division capacity and holstered.

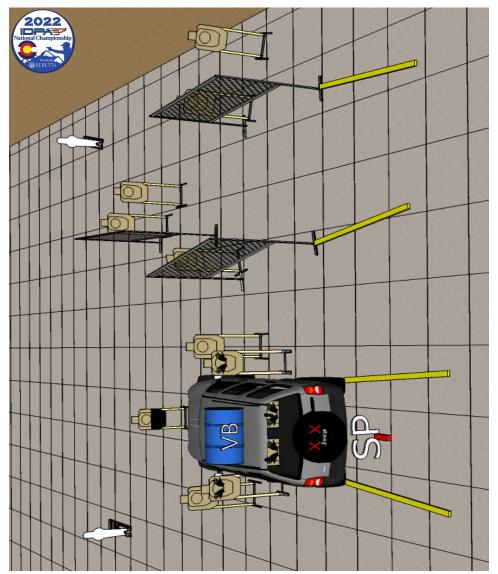
PCC: Stock touching belt.



ONE GUN, ONE GUNSMITH

www.nighthawkcustom.com Facebook.com/nighthawkcustomfirearms Instagram: @nighthawkcustom Twitter:@nighthawkcustom

BAY 11R



Buckets of Brass

Scoring	Unlimited
Round Count	18
Targets	8 threat, 2 steel, 4 non-threat
Scored Hits	Best 2 on T1-T8, steel must fall to score
Start - Stop	Audible - Last Shot
Rules	Current IDPA Rulebook
Muzzle Safe	180°
Concealment	Optional
PPDS	Per CSO instructions
FFD3	

Scenario: The best way to get brass is to volunteer at a range and pick it up. While leaving the range late one night you are jumped by car jackers.

Stage Procedure: At the start signal, engage all threats in tactical priority.

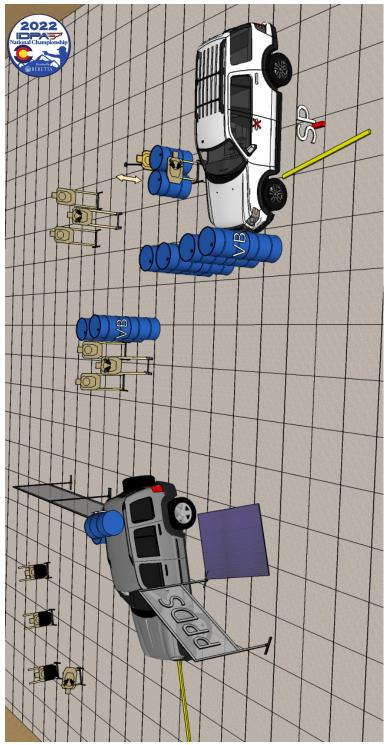
Start Position: Standing at SP, one foot touching SP, firearm loaded to division capacity and holstered.

PCC: Stock touching belt.



www.berrysmfg.com Facebook.com/berrysmfg Instagram: @berrysmfg Twitter: @berrysmfg

BAY 12



Shined Brass

Scoring	Unlimited
Round Count	16
Targets	8 threat, 4 non-threat
Scored Hits	Best 2 on T1-T8
Start - Stop	Audible - Last Shot
Rules	Current IDPA Rulebook
Muzzle Safe	180°
Concealment	
Conceannent	Required
PPDS	Per CSO instructions
	•

Scenario: Cleaning brass takes the most time, so go big or go home. You have found a surplus industrial brass tumbler and head out. On your way a local gang blocks the road to loot the cars.

Stage Procedure: At the start signal, engage all threats in tactical priority.

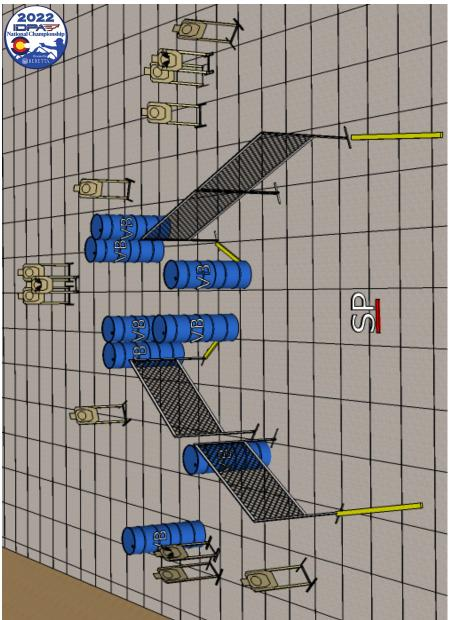
Start Position: Standing at SP, firearm loaded to division capacity and holstered. Strong hand on door.

PCC: Stock touching belt.



Twitter: @taurususa

BAY 13L



Progressive Press

Scoring	Unlimited
Round Count	18
Targets	9 threat, 3 non-threat
Scored Hits	Best 2 on T1-T9
Start - Stop	Audible - Last Shot
Rules	Current IDPA Rulebook
Muzzle Safe	180°
Concealment	Required
PPDS	Per CSO instructions

Scenario: Enough is enough, it shouldn't take longer to load the cartridge than it takes to shoot it. Not learning your lesson, you again meet to purchase a progressive press and find out it is a trap to rob you.

Stage Procedure: At the start signal, engage all threats in tactical priority.

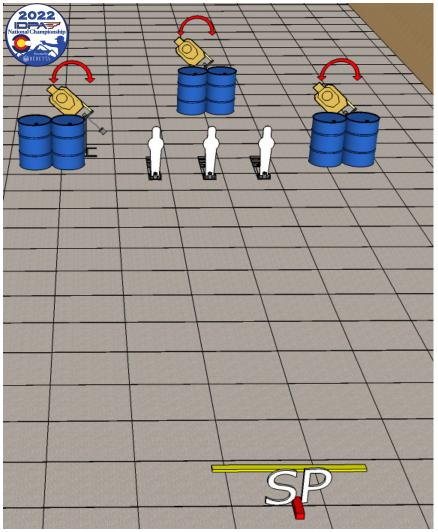
Start Position: Standing at SP, one foot touching SP, firearm loaded to division capacity and holstered.

PCC: Stock touching belt.



www.darkstargear.com Facebook.com/darkstargear Instagram: @darkstargear Twitter: @darkstargear

BAY 13R



Calibration Time

Scoring	Unlimited
Round Count	18
Targets	3 threat, 3 steel
Scored Hits	Best 5 on T1-T3, steel must fall to score
Start - Stop	Audible - Last Shot
Rules	Current IDPA Rulebook
Muzzle Safe	180°
Concealment	Required
PPDS	Per CSO instruction

Scenario: Finally, you have made your own ammo, now to test it. With your range bags in hand you head out but find yourself under attack because of your precious resource.

Stage Procedure: At the start signal, engage all threats in tactical priority.

Start Position: Standing at SP, one foot touching SP, firearm loaded to division capacity and holstered. Ammo crate in strong hand. PCC: Stock touching belt.





BAY 17R

Standardized Rounds

Scoring	Limited
Round Count	15
Targets	5 threat, 3 non-threat
Scored Hits	Best 2 body, 1 head on T1-T5
Start - Stop	Audible - Last Shot
Rules	Current IDPA Rulebook
Muzzle Safe	180°
Concealment	Optional
PPDS	Per CSO instruction

Scenario: Standards

Stage Procedure: At the start signal, engage all threats in tactical priority.

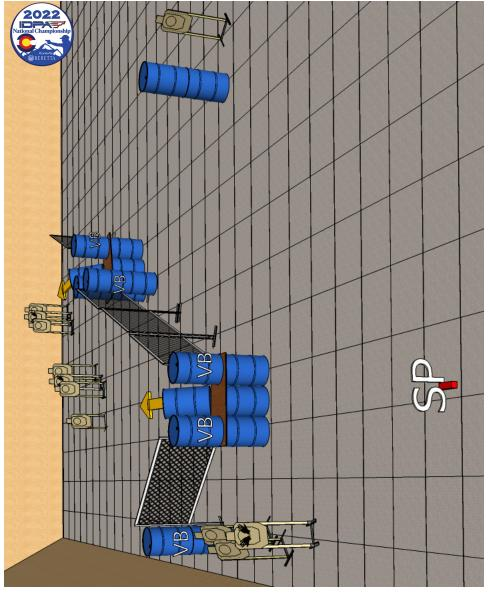
Start Position: Standing at SP, one foot touch SP, firearm loaded with 6 rounds and holstered.

PCC: Stock touching belt.



LANGDONTACTICAL.COM Facebook.com/langdontactical Instagram: @langdontactical

BAY 17L



Chrono for Sale

Scoring	Unlimited
Round Count	16
Targets	8 threat, 4 non-threat
Scored Hits	Best 2 on T1-T8
Start - Stop	Audible - Last Shot
Rules	Current IDPA Rulebook
Muzzle Safe	180°
Concealment	Required
PPDS	Per CSO instructions
Notes	Middle barrels must be knocked down to reveal targets behind VB.

Scenario: A friend of a friend has a chrono for sale at a "great price." You realize it is a scam when they jump you.

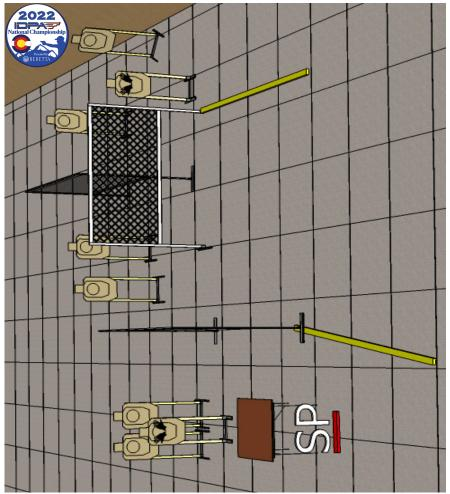
Stage Procedure: At the start signal, engage all threats in tactical priority.

Start Position: Standing at SP, one foot touching SP, firearm loaded to division capacity and holstered.

PCC: Stock touching belt.



Facebook.com/langdontactical Instagram: @langdontactical



Time to Reload

Scoring	Unlimited
Round Count	18
Targets	6 threat, 2 non-threat
Scored Hits	Best 3 on T1-T6
Start - Stop	Audible - Last Shot
Rules	Current IDPA Rulebook
Muzzle Safe	180°
Concealment	Required
PPDS	Per CSO instructions

Scenario: While diligently reloading, your home is attacked.

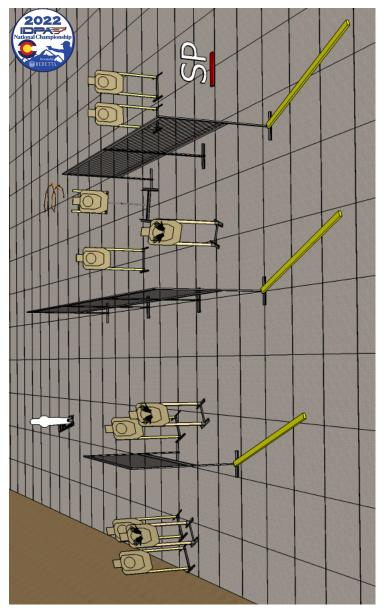
Stage Procedure: At the start signal, engage all threats using tactical priority.

Start Position: Standing at SP, firearm loaded to division capacity, laying on table, trigger over X. One hand on X on table, one hand on press handle. PCC: Same as above.



www.glock.com Facebook.com/glock Instagram: @glockinc Twitter:@glockinc

BAY 16L



Processed Brass

Scoring	Unlimited
Round Count	15
Targets	7 threat, 3 non-threat, 1 steel
Scored Hits	Best 2 on T1-T7, steel must fall to score
Start - Stop	Audible - Last Shot
Rules	Current IDPA Rulebook
Muzzle Safe	180°
Concealment	Required
PPDS	Per CSO instructions
Notes	Steel activates drop turner

Scenario: You answered a craigslist ad for some processed brass and find yourself in the middle of a robbery.

Stage Procedure: At the start signal, engage all threats in tactical priority.

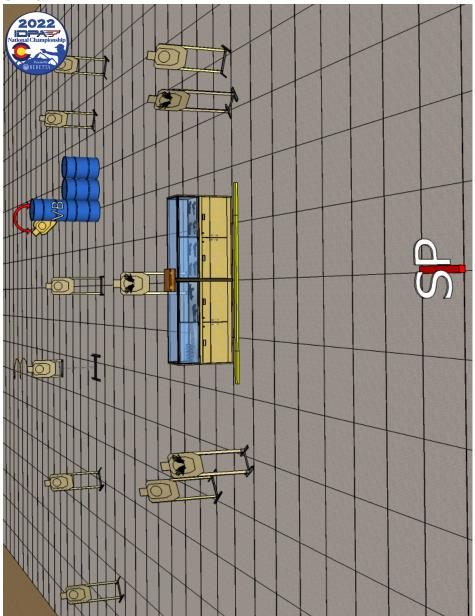
Start Position: Standing at SP, one foot touching SP, firearm loaded to division capacity and holstered.

PCC: Stock touching belt.



www.glock.com Facebook.com/glock Instagram: @glockinc Twitter:@glockinc STAGE 14





Stocked Up

Scoring	Unlimited
Round Count	18
Targets	9 threat, 3 non-threat
Scored Hits	Best 2 on T1-T9
Start - Stop	Audible - Last Shot
Rules	Current IDPA Rulebook
Muzzle Safe	180°
Concealment	Required
PPDS	Per CSO instructions
Notes	Opening box activates two movers.

Scenario: Now that you have a sufficient supply of ammo, you head to the gun store to buy a new pistol. With the perfect gun in hand the store is robbed.

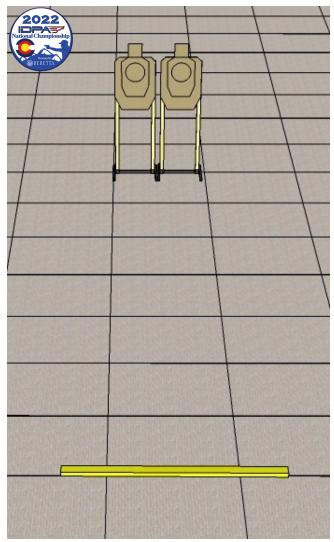
Stage Procedure: At the start signal, engage all threats in tactical priority.

Start Position: Standing at SP, one foot touching SP, firearm downloaded to 4 rounds total. Spare ammunition carriers in box. **PCC:** Stock touching belt.

LANGDONTACTICAL.COM Facebook.com/langdontactical

Instagram: @langdontactical

STAGE 15



Allocated Ammo

Scoring	Unlimited
Round Count	12
Targets	2 threat
Scored Hits	Best 6 on T1-T2
Start - Stop	Audible - Last Shot
Rules	Current IDPA Rulebook
Muzzle Safe	180°
Concealment	Required
PPDS	Per CSO instructions

Scenario: It's Wednesday, so everyone lines up before dawn to wait in line for their allocation of ammo. You're attacked when you get in line.


Stage Procedure: At the start signal, engage all threats in tactical priority.

Start Position: Standing behind fault line at SP, firearm downloaded to 6 rounds total. PCC: Stock touching belt.



Twitter: @primaryarms

STAGE 16



Special Ammo

Scoring	Unlimited
Round Count	12
Targets	2 threat
Scored Hits	Best 6 on T1-T2
Start - Stop	Audible - Last Shot
Rules	Current IDPA Rulebook
Muzzle Safe	180°
Concealment	Optional
PPDS	Per CSO instructions

Scenario: You heard from the guy behind the counter there will be a special shipment of ammo tomorrow morning. As you step up in line, you have some déjà vu and are attacked again.

Stage Procedure: At the start signal, engage all threats in tactical priority.

Start Position: Standing behind fault line at SP, firearm downloaded to 6 rounds total. PCC: Stock touching belt.



MATCH SPONSORS CONTINUED



www.gofastdontsuck.net Facebook.com/gofastdontsuck Instagram: @gofastdontsuck



Facebook.com/chitargets Instagram: @chitargets Twitter:@cotargets



https://www.amg-lab.com Facebook.com/amglabcomm Instagram: @amg_lab



Brilliant Aiming Solutions™ www.trijon.com Facebook.com/trijicon Instagram: @trijicon Twitter:@trijicon



https://purplehearthomesusa.org Facebook.com/PurpleHeartHomes Instagram: @purplehearthomes Twitter:@phhtweet



www.chencustom.com Facebook.com/stanchencustoms Instagram: @stanchencustoms

HUNTERS HD GOLD

They CHANGE so you don't have to."

www.huntershdgold.com Facebook.com/huntershdgold Instagram: @hunters_hd_gold Twitter:@huntershdgold



https://www.hardcorehammers.com Facebook.com/HardcoreHammers/ Instagram: @hardcorehammers



www.walkersgameaear.com Facebook.com/walkersgameear Instagram: @walkersgsm



www.score-shot.com Facebook.com/score-shot

SAFETY OFFICERS & STAFF

Match Director Seth Havden Asst. Match Director Frank Strong Noel Gardner **Range Master** Trent Walker Denver Louderback **Chief Safety Officers** Adam Crockett Brent Sizemore Chris Johnson **Daniel Humphreys** Debbie Singer Mike Wilkerson Patrick Flores Paul Jones Paul Moser **Rvan Hand** Skip Darden Todd DeJong Safetv Officers Jason Alexander Andrew Sims **Richard Wilson** Ben Warriner Chris Kelley David Bell David Gallant Dean Barr **Debby Henderson Douglas Hall** Florin Popescu Jeffrey Harrison Jim Johnson John Casey Joyce Hernandez Margaret Bell

Max Chiang Michael Knehs Mike Foster Millard Brooks Nathan Adams Paul Gee Peter Navesky **Ramiro Macias Rich Glickstein Robert Singleton** Rodney Clark Sal Izzo Sammy Onyango Scott Martin Shannon Bennett Ty Creason Zeke Held Greg Williamson John Lawrence John King James Burnell Staff Bret Henderson David Fendrich Colin Fendrich **David Brahmer** Medic

Bobby Baker Photographer

Jeff Melchior



THIS INFORMATION IS YOUR RESPONSIBILITY TO READ AND UNDERSTAND. IF YOU HAVE ANY QUESTIONS, BRING THEM UP AT YOUR SHOOTER'S MEETING OR CONTACT THE MATCH DIRECTOR.

Rules

The rules followed in this match are the IDPA Rules as found in the IDPA Official Rulebook, effective June 1, 2022.

Cold Range

Firearms may only be loaded on the firing line, under SO supervision. Off the line, your gun must be unloaded at all times. It must be holstered or cased unless you are in a Safety Area. You may case, uncase, and holster your gun only in the Safety Areas, NOT ON THE LINE. Maintain a safe muzzle direction at all times!

Muzzle Safe Point

Muzzle safe points will be indicated.

Alcohol and Drugs

Are prohibited on the range.

Target Pasting and Safety Officer Assistance

It is **EVERY** competitor's responsibility to assist the safety officers in any way to reset stages. Shooters can paste at least as many holes as they punch in the targets. Please, everyone help the SOs out.

Holster and Magazine Pouch Belt Locations

It will be the competitor's responsibility to assure that their holster and magazine pouches are worn in an appropriate location per IDPA rules. If a safety officer has asked you to move your equipment to comply with IDPA rules before shooting their stage, they will mark your score sheet accordingly. If you have more than one score sheet marked, you will be assessed a 3 second procedural penalty for each additional mark.

Schedule

You are expected to show up for meetings and to shoot at your scheduled time and remain with your squad until all stages are completed.

Safety Areas

All Safety Areas are marked by Safety Area signs. You may case, uncase, and holster your firearm only in the Safety Areas, NOT ON THE LINE. No handling ammunition in any Safety Area.

Loading to Division Capacity

Unless the course of fire requires otherwise, all divisions will load to maximum capacity prior to each string of fire. PCC division capacity will be limited to 15 rounds.

Nametags

Keep your nametag with you so you can eat lunch and attend the Awards Banquet Dinner. If you plan to bring a guest to the banquet a ticket must be prepurchased.

Brass

This is a lost brass match.

Course Walk Through

No individual stage walk throughs will be permitted. Each squad will be given a complete verbal description of the course of fire by the safety officers. However, it will be the competitors responsibility to read and understand the course of fire prior to their squadded shooting time.

PCC

Uncased PCC is carried muzzle down with chamber flag and bolt engaged.

Important Addresses

CAMEO Shooting and Education Complex 3934 I 9/10 Rd. Palisade, CO 81526

> Match Hotel Holiday Inn and Suites 2751 Crossroads Blvd Grand Junction CO 81506

Overflow Hotel LaQuinta Inn 2761 Crossroads Blvd Grand Junction, CO 81506

Awards Banquet

University Center Ballroom on CMU Campus 1455 N. 12th St. Grand Junction, CO 81501



www.precisionholsters.com Facebook.com/precisionholsters Instagram: @precisionholsters



Friendly service, clean restrooms, great deals on drinks, snacks and hot foods!

309 W 8th Street Palisade, CO 81526

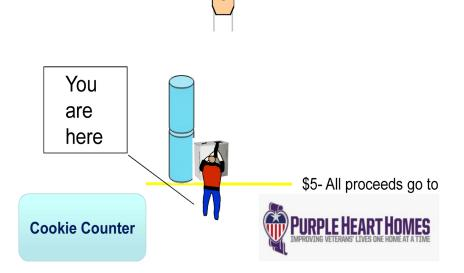


The 40 yard National Challenge Side Match

STANDARD: Single IDPA target at 40 yards. Pass/Fail Test win a Challenge Coin.

START POSITION: Standing at marked static position, pistol holstered and concealed.	STRINGS: One string. One attempt. SCORING: 10 rounds LIMITED IDPA scoring. TARGETS: 1 threat, 1 non threat, SCORED HITS: 10 per target. 8 hits in -1 or bette START-STOP: Audible - Last shot CONCEALMENT: Required
STAGE PROCEDURE: On the signal, draw and fire 10 shots at target before the 15 second par time expires.	





Everyone has been on social media the past few months demonstrating their prowess in firing the 40 yard challenge on their own range at their own leisure.

It is time to see your performance on the clock, with all your friends standing behind you to witness your Hero to Zero status at the IDPA National Championship this September in Colorado.

IDPA has set up an opportunity as a Side Match to benefit the military charity Purple Heart Homes. For a \$5 donation, you can enhance your reputation by earning the 40 yards National Challenge Coin awarded on the spot by one of our Regional AC coordinators that are running the side match.



The 40 yard National Challenge will be set up on Bay 18 and scored as a single-string Limited stage with a 15-second par time. Any shots that are taken after the elapsed par time will be scored as an extra shot using Limited scoring.

The results of the side match will be announced at the awards banquet along with the title of Top Shooter for the event.

You can learn more about about Purple Heart Homes at https://purplehearthomesusa.org



A special thank you to Hardcore Hammers for providing awards for the top shots.

